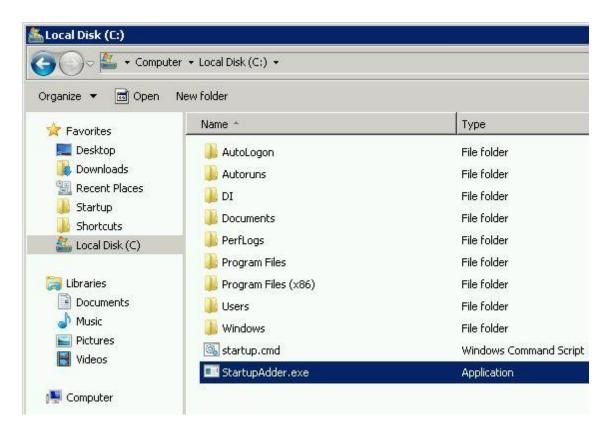


- 1. Make sure that all of yours MetaTrader 4 terminals are currently running.
- 2. Run StartupAdder.exe. That program is located in the C:\ root directory.

It will auto-generate startup.cmd file with the paths to MT4 terminals that are currently running.

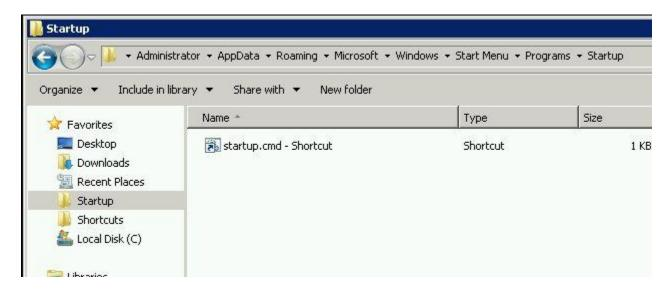


3. Make sure that startup.cmd is valid (check if there are paths to MT4s).

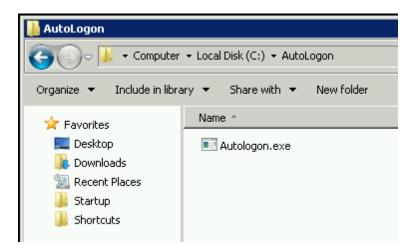




4. Now make shortcut to startup.cmd inside the Startup folder. You can find this folder @ Favorites. Just copy the startup.cmd file from C:\ root directory, go to Startup folder, left click inside it and choose 'Paste Shortcut'.



5. Run AutoLogon.exe program that is located in the C:\AutoLogon\ directory.





6. Put your VPS password into AutoLogon.



7. That's all!

You can now test your startup setup by restarting the VPS. It should automatically startup all of your MetaTrader 4 terminals.